

NATIONAL CENTER FOR THE MIDDLE MARKET

# NEW YORK

## MIDDLE MARKET INDICATOR

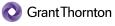
**3Q** 2018





IN COLLABORATION WITH









### Confidence Levels Taper Off Among New York's Middle Market Leaders

Preparing for Growth Through Capital Investment

INVESTMENT APPETITES IN NEW YORK REMAIN STRONG BUT HAVE DIPPED SLIGHTLY FROM LAST QUARTER'S REPORTED 72%.

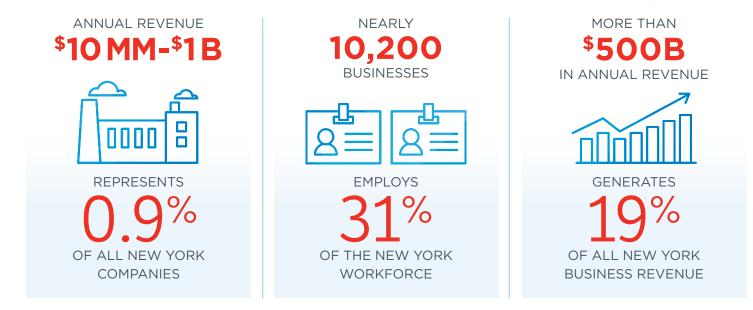


80%

88%

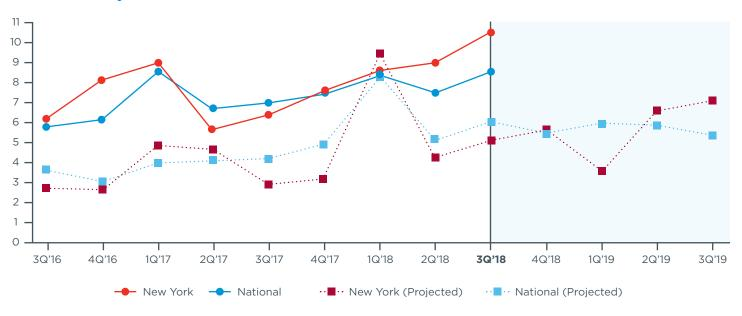
93%

#### New York's Middle Market Defined



#### New York's Middle Market is Diverse





#### Actual & Projected Revenue Growth

#### Actual & Projected Employee Growth



Copyright © 2018 The Ohio State University. All rights reserved. This publication provides general information and should not be used or taken as business, financial, tax, accounting, legal, or other advice, or relied upon in substitution for the exercise of your independent judgment. For your specific situation or where otherwise required, expert advice should be sought. The views expressed in this publication reflect those of the authors and contributors, and not necessarily the views of The Ohio State University or any of their affiliates. Although The Ohio State University believes that the information contained in this publication has been obtained from, and is based upon, sources The Ohio State University believes to be reliable, The Ohio State University does not guarantee its accuracy, and it may be incomplete or condensed. The Ohio State University makes no representation or warranties of any kind whatsoever in respect of such information. The Ohio State University accepts no liability of any kind for loss arising from the use of the material presented in this publication.