## ILLINOIS MIDDLE MARKET INDICATOR

1Q

2015

# ILLINOIS GROWTH

RESERVE REPORT CONFIDENCE

#### Revenue Growth vs. National

8.2%

ILLINOIS MIDDLE MARKET GROWTH OVER THE PAST 12 MONTHS

7.4%

Past 12 Months National 5.3%

ILLINOIS MIDDLE MARKET GROWTH OVER THE NEXT 12 MONTHS

5.3%

Next 12 Months National

### **Employment Growth**

5.3%

ILLINOIS MIDDLE MARKET GROWTH OVER THE PAST 12 MONTHS

4.3%

Past 12 Months National 4.0%

ILLINOIS MIDDLE MARKET GROWTH OVER THE NEXT 12 MONTHS

3.2%

Next 12 Months National

## Illinois Companies less confident than their national peers



52<sup>%</sup>

NATIONAL ECONOMY

88%

LOCAL ECONOMY

74%

# Preparing for growth through capital investment

Middle market companies in Illinois are sending a strong message that they are poised to invest.



|||||||||| VS. NATIONAL MIDDLE MARKET |||||||||

55%

79%

83%

FOR MORE INFORMATION VISIT MIDDLEMARKETCENTER.ORG







### MEET ILLINOIS' MIGHTY MIDDLE MARKET

#### Illinois' Middle Market Defined

**ANNUAL REVENUE** 

\$10MM—\$1B

5







**MORE THAN** 

6,500

**BUSINESSES** 



**GENERATES NEARLY** 

\$300B

IN ANNUAL REVENUE



**REPRESENTS** 

1.1%

OF ALL ILLINOIS COMPANIES



**EMPLOYS** 

31%

OF THE ILLINOIS WORKFORCE



**GENERATES** 

20%

OF ALL ILLINOIS
BUSINESS REVENUE



### **Diverse**



construction **6.6%** 



FINANCE & INSURANCE

7.2%



7.5%



PROFESSIONAL SERVICES

7.1%



9.0%



**MANUFACTURING** 

21.4%



WHOLESALE TRADE

13.9%



TRANSPORTATION & WAREHOUSING

3.3%

SOURCE: 2014 D&B DATA

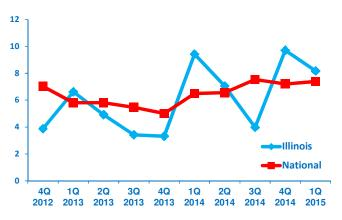
**ILLINOIS MIDDLE MARKET INDICATOR** 

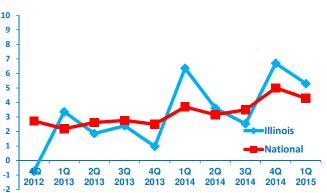
1Q 2015

# **ILLINOIS GROWTH VS. NATIONAL**

Revenue Growth past 12 months

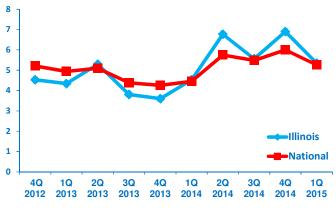
**Employment Growth past 12 months** 





Revenue Growth next 12 months

**Employment Growth next 12 months** 





FOR MORE INFORMATION VISIT MIDDLEMARKETCENTER.ORG



In Collaboration With



